# NAISC-L:

# An Authoritative Linked Data Interlinking Approach for the Library Domain

Lucy McKenna, Christophe Debruyne & Declan O'Sullivan

# lucy.mckenna@adaptcentre.ie

In 2017 we distributed a questionnaire to Information Professionals (IPs) in libraries, archives and museums (LAMs) in order to explore the benefits and challenges that they experienced when using Linked Data<sup>i</sup> (LD). Of the 185 responses, over 60% indicated that LAMs face multiple barriers to using LD particularly in the areas of LD interlinking, tooling, integration, and resource quality. A more in-depth exploration of the interlinking issue highlighted that the processes of ontology and link type selection (determining and describing the relationship between two entities) were areas of particular difficulty. Participants also mentioned that LD tools are often technologically complex and unsuitable for the needs of LAMs. With regards to data integration, participants indicated that mapping between different vocabularies used across datasets poses a significant challenge. Participants also expressed concerns regarding the quality and the reliability of many currently published LD resources.

In response to the results of the survey, we developed a LD interlinking framework and accompanying tool specifically for the library domain. This framework and tool are summarised below. However, a more in-depth description of the framework can be found in McKenna, Debruyne and O'Sullivan (2019)<sup>ii</sup>.

# The Semantic Web and Linked Data

The Web contains a vast amount of information presented in the form of documents linked together via hyperlinks. In order to find specific resources on the Web, search engines are used to rank webpages based on relevancy via keyword searches. While this is done to great effect, unlike humans, computers have very little understanding of the meaning of data on these webpages nor do they understand how they relate to each other.

The Semantic Web (SW) is an extension of the current Web in which individual units of information/data are given a well-defined meaning, and where the relationships between data are defined in a common machine-readable format<sup>iii</sup>. These units of data are known as entities and an entity could be a person, place, organisation, object, concept or Thing. Linked Data (LD) involves creating unique identifiers for these entities and then linking them together by meaningfully describing how they are related<sup>iv</sup>. Entities can be linked to endless amounts of other related resources, creating a Web of Data.

A LD dataset is structured information encoded using the Resource Description Framework<sup>v</sup> (RDF), the recommended model for representing and exchanging LD on the Web. RDF statements take the form of subject-predicate-object triples, which can be organised in graphs. Subjects and objects typically represent an entity such as a person, place or Thing, and predicate properties describe the relationship between the two. RDF requires that Unique Resource Identifiers (URIs), such as URLs and permalinks, are used to identify subjects and predicates. An object can also be identified by a URI or by a literal (i.e. plain text). These URIs allow for the data to be understood by computers.

#### Linked Data Interlinking

LD is classified according to a 5 Star<sup>vi</sup> rating scheme and, in order to be considered 5 Star, a LD dataset must contain external interlinks to related data. LD interlinking describes the task creating a relationship between an entity in one LD dataset to an entity in another LD dataset. Interlinks can be used as a way of representing that both entities describe the same Thing or as a way of indicating that they are similar or related to one another in some capacity. Such links have the potential to transform the Web into a globally interlinked and searchable database allowing for richer data querying and for the development of novel applications built on top of the Web.

Upon reviewing the data on the Linked Open Data Cloud<sup>vii</sup> for some of the leading library LD projects, such as those of the Swedish<sup>viii</sup> (LIBRIS), French<sup>ix</sup> (BnF), Spanish<sup>x</sup> (BnE), British<sup>xi</sup> (BNB) and German<sup>xii</sup> (DNB) National Libraries, it was found that the majority of interlinks are to authority files and controlled vocabularies. Although these types of interlinks are extremely useful, there is a notable lack of interlinks created for purposes outside of authority control. For instance, interlinking could also be used to enrich data by linking to external resources that provide additional information and context for a particular entity.

# **Our Research**

The focus of our research was to develop an interlinking framework that would encourage the creation of different kinds of LD interlinks and that was designed with the needs of the library domain in mind. In order to remove some of the challenges experienced by librarians when working with LD, we also developed an accompanying graphical user-interface which was designed to be used by metadata experts rather than technical LD experts.

### NAISC-L

NAISC-L stands for Novel Authoritative Interlinking for Semantic Web Cataloguing in Libraries. The word NAISC (pronounced noshk) is also the Irish word for links. The NAISC-L approach encompasses a LD interlinking framework, a provenance model and a graphical user-interface.

The NAISC-L interlinking framework is a cyclical, four-step method to creating an interlink (as outlined below in Figure 1).

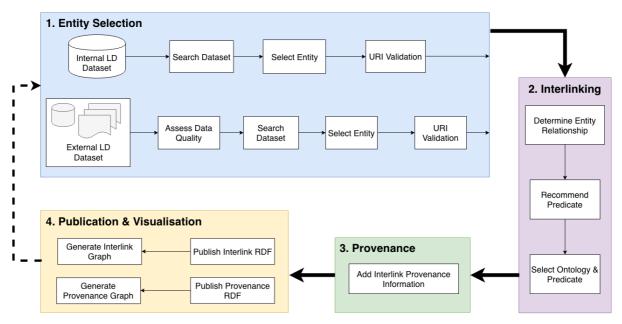


Figure 1 NAISC-L Interlinking Framework

- **Step 1** first requires the user to select entities, from an internal dataset, which they would like to create interlinks <u>from</u>. The user is then required to search for and select entities in external datasets which they would like to create interlinks <u>to</u>.
- Step 2 guides the user through the process of selecting a property/predicate that accurately describes the relationship between an internal and external entity, thus

creating an interlink. This process first requires the user to determine the type of relationship between the two entities using a natural language term e.g. 'is identical to', 'is similar to', 'is associated with'. Following this, the user is then presented with a list of properties/predicates which represent the selected relationship type. Using the provided property definitions and examples, the user is then guided to select the property most suitable for interlinking the entities.

- **Step 3** involves the generation of provenance data, using the NAISC-L provenance model, that describes who, where, when, why and how an interlink was created.
- Step 4 involves the generation of the interlink and provenance RDF data.

The NAISC-L provenance model uses PROV-O<sup>xiii</sup> as its foundation as it is the W3C recommended standard for describing provenance data and because it can be easily extended for domain specific purposes. We used PROV-O to describe who, where and when an interlink was created. We then extended PROV-O to include interlink specific sub-classes and properties. This extension, called NaiscProv (see Figure 2), is used to describe how and why interlinks were created.

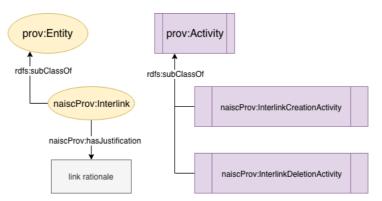


Figure 2: NasicProv PROV-O Extension

The above framework and provenance model are accessible to the user via the NAISC-L graphical user-interface (GUI). The purpose of the GUI is to guide users through each of the steps outlined in the framework. An iterative user-centred design approach was followed in the creation of the GUI meaning that Information Professionals were involved in a series of cyclical tool design and testing phases.

Step 1 of the framework is represented on the GUI similarly to the image in Figure 3 below. Here the user can enter a label, URI and a description of a particular entity. The user also has the option of describing the entity as per the Functional Requirements for Bibliographic Records<sup>xiv</sup> (FRBR) model in order to aid in the interlinking process. In the case of selecting a Related Entity, the user is presented with a list of LD datasets in which they can search for a Related Entity. Each of LD datasets were given a quality score based on three quality metrics - Trustworthiness, Interoperability and Licensing. The datasets included in NAISC-L were selected based on the results of the 2017 survey, discussed above, from which a list of commonly used LD datasets was derived. As part of the same survey, participants were asked to select the evaluation criteria they apply when using/searching for external data sources, the results of which informed the quality metrics chosen for dataset analysis. The aim of providing this data quality score was to assist users in selecting high quality and authoritative resources to interlink with.

Label					Dataset Suggestions		
Enter a label to name the entity. This could be a copy of the label already given to identify the entity in the dataset. This data will not be added to the graphs, it will only be visible to NAISC-L users to aid in interlinking the entity.					11 All		Quality 0
					Geonames		51%
URI					Deutsche National Biblio	thek	45%
Paste the entity URI/URL/Permalink here. This data will be added to the graphs.					General Multilingual Environment	al Thesaurus	44%
					Art and Architecture Thesaur	us (Getty)	43%
Description			Europeana		41%		
Add a brief description of the entity. This data will not be added to the graphs, it will only be visible to NAISC-L users to aid in interlinking the entity.					The European Library	,	41%
					Thesaurus of Graphic Materials (Libr	ary of Congress)	41%
					Library of Congress Subject H	leadings.	41%
FRBR (optional) Identify the entity type as per the Functional Requirements for Bibliographic Records (FRBR) Model.					Union List of Artist names	(Getty)	40%
, , , ,			ble to NAISC-L users to	,			
Endeavour:	Work	Expression	Manifestation	Item			
Responsible Entity:	Person	Family	Corporate Body				
Subject:	Concept	Object	Event	Place			

#### Figure 3: Entity Selection

None

Part 2 of the framework is represented in a step-by-step process which guides the user in selecting the type of relationship type between a pair of entities (see Figure 4 and 5), followed by selecting a property which represents this relationship (see Figure 6).



Figure 4: Related Entities

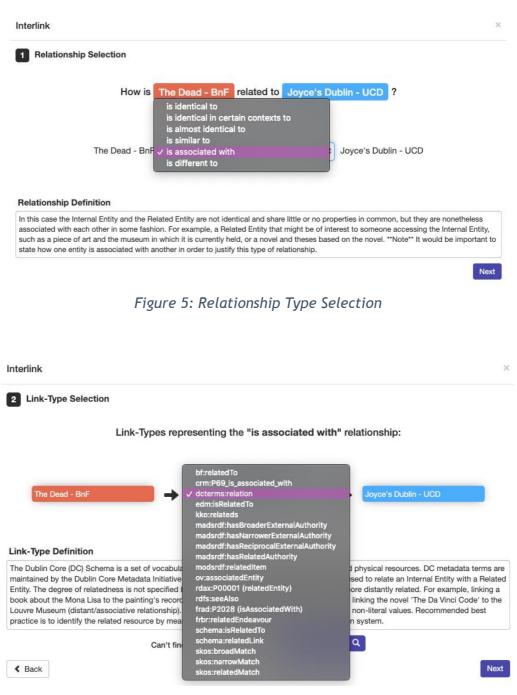


Figure 6: Property Selection

Step 3 of the framework is completed automatically by the tool (e.g. date, time, user), except, when creating an interlink the user is required to enter a justification for the link in order to provide the 'why' portion of the provenance model (see Figure 7).

Interlink	×					
3 Justification						
Preview of new Interlink:						
The Dead - BnF						
Why did you interlink these entities?						
Provide a justification for why the above interlink was created. Information entered here could include a description of the relationship between the two entities, the purpose of creating the link, and/or the rationale behind the chosen link-type.						
✓ Back	nk					

Figure 7: Justifying an Interlink

Step 4 of the framework is again completed automatically by the tool. The user is presented with an RDF graph and visualisation of the interlinks generated and their corresponding provenance data. Figure 8 below demonstrates a visualisation of a single interlink - in this case a link between the entity for James Joyce's short story 'The Dead' held in the Bibliothèque national de France (BnF) to an entity for a collection of items related to the story held in the library of University College Dublin.



Figure 8: Interlink Graph Visualisation (created using GoJS<sup>xv</sup>)

Using RDF Turtle syntax, Figure 9 below demonstrates the provenance of the interlink (\*<<u>http://naisc.adaptcentre.ie/linkset/61/interlink/96</u>>) displayed in Figure 8. Note that the URIs in Figure 8 for the subject (orange box), predicate and object (blue box), correspond to the rdf:subject, rdf:predicate and rdf:object in Figure 9. Other provenance information for the creation of the interlink in Figure 9 includes:

- who (\*prov:wasAttributedTo),
- what (\*prov:wasAssociatedWith),
- where (\*prov:actedOnBehalftOf),
- when (\*prov:generatedAtTime),
- how (\*prov:wasGeneratedBy)
- and why (\*naiscProv:hasJustification)

	sc.adaptcentre.ie/linkset/6 /naisc.adaptcentre.ie/links					
success?	alse adapteentre ie/ tinks	prov:Collection ;				
prov:generatedAtTime		"2020-02-21 20:59:32.0"^^xsd:dateTime ;				
	prov:hadActivity	_:b0 ;				
prov:hadMember		<pre><http: 61="" 96="" interlink="" linkset="" naisc.adaptcentre.ie=""> ;</http:></pre>				
	prov:gualifiedAttribution	a prov:Attribution :				
		<pre>prov:agent <a href="http://naisc.adaptcentre.ie/person/61">http://naisc.adaptcentre.ie/person/61</a>;</pre>				
		prov:hadRole "Created the linkset"				
		];				
	prov:wasAttributedTo	<http: 61="" naisc.adaptcentre.ie="" person=""> .</http:>				
<pre>http://</pre>	/naisc.adaptcentre.ie/links	et/61/interlink/96>				
	a	rdf:Statement , naiscProv:Interlink :				
1	rdf:object	<https: digital.ucd.ie="" ivrla:33600="" view=""> ;</https:>				
rdf:predicate		dcterms:relation :				
N I						
	rdf:subject					
	naiscProv:hasJustification					
\ `▲₹3	prov:generatedAtTime	"2020-02-21 21:04:50.0"^^xsd:dateTime ;				
	prov:qualifiedAttribution	_:b1 ;				
\ <b>~</b> ¢	prov:wasAttributedTo	<http: 61="" naisc.adaptcentre.ie="" person=""> ;</http:>				
×~	prov:wasGeneratedBy	: 60 .				
~ w	,,					
- :b0 🗲	2	<pre>naiscProv:InterlinkCreationActivity ;</pre>				
	prov:generated	<http: 61="" 96="" interlink="" linkset="" naisc.adaptcentre.ie="">;</http:>				
(						
	prov:qualifiedAssociation					
_ \ . <b>▲</b>	prov:wasAssociatedWith	<http: 61="" naisc.adaptcentre.ie="" person=""> ;</http:>				
<b></b>	prov:wasAssociatedWith	[ a prov:SoftwareAgent , foaf:Agent ;				
		foaf:name "NAISC"				
		1.				
<http: <="" td=""><td>/naisc.adaptcentre.ie/perso</td><td></td></http:>	/naisc.adaptcentre.ie/perso					
( .	a prov	:Person , schema:Person ;				
	prov:actedOnBehalfOf [ a	prov:Organization ;				
	fo	af:name "Bibliothèque nationale de France"				
	1;					
		97M" ;				
		97M":				
	schema:hasOccupation "Met	adata Cataloguer" .				
:b1	a prov:Associa	tion , prov:Attribution ;				
		c.adaptcentre.ie/person/61> ;				
	prov:hadRole "Created the					
1	provindurote created the	Inter think .				
}						

Figure 9: Provenance Data RDF Graph

# **Future Directions**

NAISC-L is currently undergoing a final user-evaluation phase. We invite Information Professionals with an interest in Linked Data to complete this <u>questionnaire</u> which will give you the opportunity to complete a set of interlinking tasks on NAISC-L and to provide us with feedback on your experience.

We are also looking for Information Professionals who would like to trial NAISC-L to create interlinks from their organisation's LD dataset. If you would be interested in trialling NAISC-L, please feel free to contact <u>lucy.mckenna@adaptcentre.ie</u>.

More information on NAISC-L can be found @ <u>https://www.scss.tcd.ie/~mckennl3/naisc/</u> Questionnaire link @ <u>https://scsstcd.qualtrics.com/jfe/form/SV\_cJ9VBQ2BuNbvbcF</u>

Lucy McKenna is in the final year of her PhD in the ADAPT Centre, Trinity College Dublin. Funded by Science Foundation Ireland, ADAPT is a multi-institutional dynamic research centre focused on developing next generation digital technologies. Lucy's research is in the area of Linked Data for libraries, archives and museums. Lucy obtained a Masters in Library and Information Studies from University College Dublin in 2015.

This study is supported by the Science Foundation Ireland (Grant 13/RC/2106) as part of the <u>ADAPT Centre for Digital Content Platform Research</u> at Trinity College Dublin

<sup>III</sup> T. Berners-Lee, J. Hendler, and O. Lassila. 2001. The Semantic Web. Scientific American 284, 5 (2001), 1–5.

<sup>&</sup>lt;sup>i</sup> McKenna, L., Debruyne, C., & O'Sullivan, D. (2018). Understanding the Position of Information Professionals with regards to Linked Data: A survey of Libraries, Archives and Museums. In *2018 ACM/IEEE on Joint Conference on Digital Libraries (JCDL)*.

<sup>&</sup>lt;sup>ii</sup> McKenna, L., Debruyne, C., & O'Sullivan, D. (2019). NAISC: An Authoritative Linked Data Interlinking Approach for the Library Domain. In 2019 ACM/IEEE Joint Conference on Digital Libraries (JCDL).

iv https://www.w3.org/standards/semanticweb/data.html

<sup>\* &</sup>lt;u>https://www.w3.org/RDF/</u>

vi https://5stardata.info/en/

vii <u>https://lod-cloud.net</u>

viii <u>http://libris.kb.se</u>

<sup>&</sup>lt;sup>ix</sup> <u>http://data.bnf.fr</u>

<sup>\* &</sup>lt;u>http://datos.bne.es/inicio.html</u>

<sup>&</sup>lt;sup>xi</sup> <u>http://bnb.data.bl.uk</u>

<sup>&</sup>lt;sup>xii</sup> <u>https://portal.dnb.de</u>

xiii https://www.w3.org/TR/prov-o/

<sup>&</sup>lt;sup>xiv</sup> IFLA Study Group on the Functional Requirements of Bibliographic Records. 1998. "Functional Requirements of Bibliographic Records: final report." München: K. G. Saur. Available online

at http://www.ifla.org/VII/s13/frbr/frbr.pdf

<sup>&</sup>lt;sup>xv</sup> <u>https://gojs.net/latest/index.html</u>